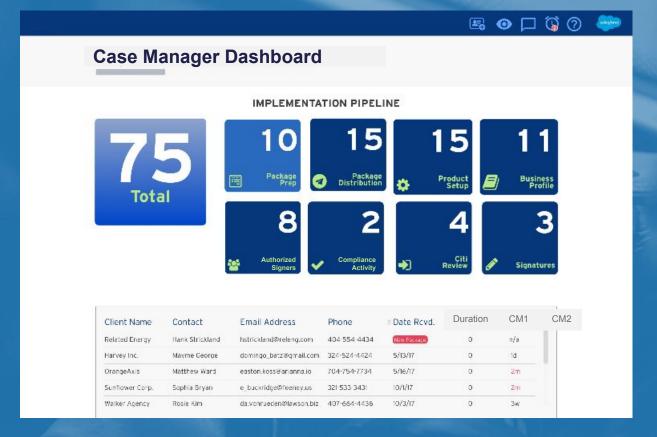


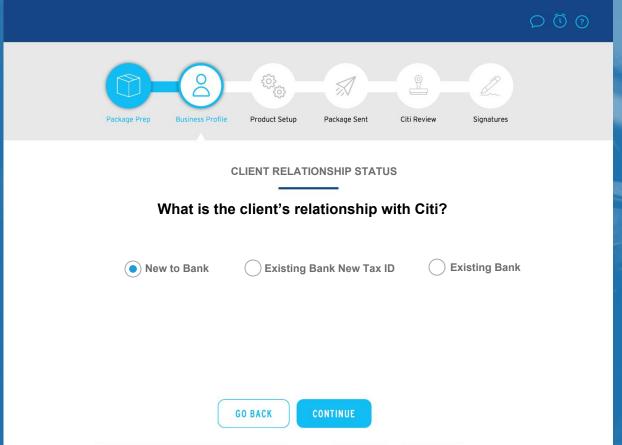
Jason, the Citi Case Manager, logs in to the Portal and lands on the Case Manager Dashboard, where he can view where his clients are in the account on-boarding process and can drill down into each category for more details.



UI Changes:

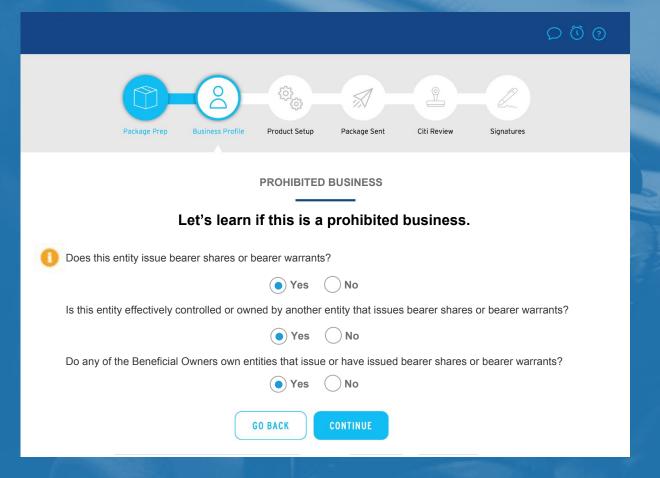


Jason selects whether or not Related Energy is a new to bank client or existing client.





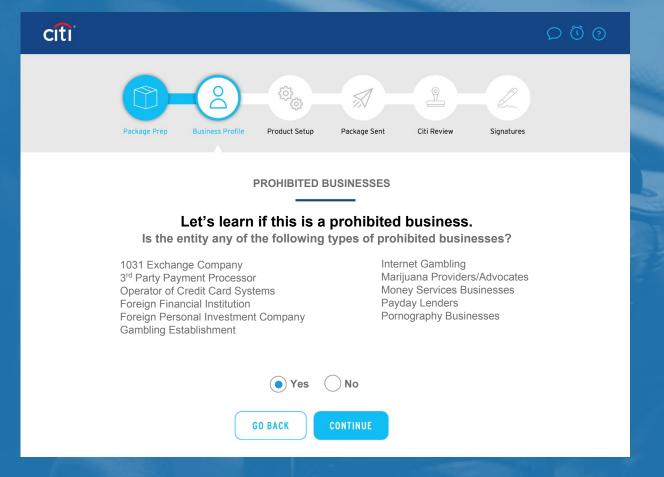
Jason selects whether or not Related Energy is a new to bank client or existing client.



Help Tip: A bearer share is a security not registered on the books of the issuing corporation and thus payable to possessor of the shares. It is negotiable without endorsement and transferred by delivery, thus avoiding some of the control associated with ordinary shares.

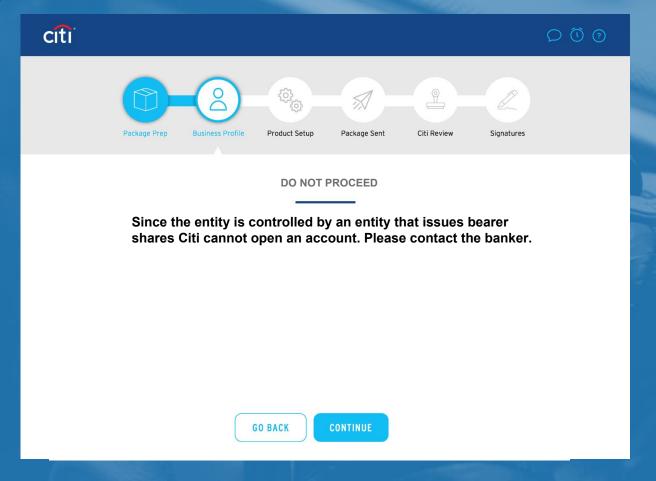


Jason selects whether or not Related Energy is a new to bank client or existing client.



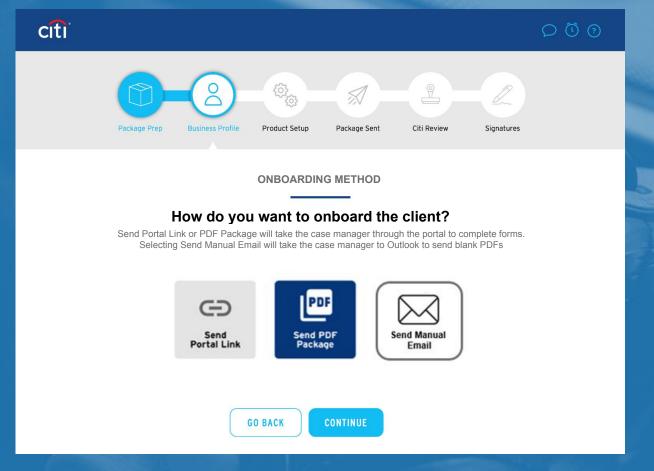


Jason selects whether or not Related Energy is a new to bank client or existing client.





Jason determines the method by which he will be sending the package to Related Energy to complete.



UI Changes:

CLIENT ACCOUNT OPENING JOURNEY

Jason also reviews the auto-populated contact information for the client.

citi	□ Ø ②		
Package Prep Business Profile Product Se	tup Package Sent Citi Review Signatures		
CONTACT INFORMATION Tell us about your business. Please complete the following fields with some contact information.			
Primary Contact Name	Street Number Street Name		
Enter first and last name	# Enter Name Here		
Primary Contact Phone Number	Suite / Mailstop / etc. (if applicable)		
(XXX) XXX-XXXX	Enter Here		
Primary Contact Email Address	City		
Enter Here	Enter City		
Business Main Phone Number	State Zip Code		
(XXX) XXX-XXXX	Select 💠 XXXXX-XXXX		
Mailing Address is same as business address			
GO BACK CONTINUE			
GO BACI	CONTINUE		

FOR ADDRESS



citi				D Ø 0	
Packa	gge Prep Business Profile Product Set	up Package Sent	Citi Review Signatures		
	CONTACT INFORMATION Tell us about your business.				
Primary Co	Please complete the following	Street Number	Street Name (no PO boxes)		
	first and last name	#	Enter Name Here		
Primary Co	ontact Phone Number	Suite / Mailstop / e	tr (if applicable)	1	
	XXX-XXXX	Enter Here	or or other county		
Delevery Co	ontact Email Address	City		1	
Enter		Enter City]	
			Zip Code	1	
	Aain Phone Number	State Select 💠	XXXXX-XXXX		
3,000,00	1001 20103				
		Mailing Addre	ess is same as business address		
		Mailing Address		ĺ	
		Street Number	Street Name	-	
		#	Enter Name Here		
		Suite / Mailstop / e	tc. (if applicable)		
		Enter Here			
		City			
		Enter City			
		State	Zip Code		
		Select 💠	XXXXX-XXXX		

UI Changes:

RRD/FRD



Next, Jason reviews the business profile details that have been pre-populated from Salesforce for the client he is on-boarding.

citi	D Ø 0
Package Prep Business Profile Product Setup	Package Sent Citi Review Signatures
Tell us about Please complete the follo	your business. wing fields with some basic put your business.
Business Name	Doing Business As (DBA) if applicable
Enter your business name	DBA Name
What is the Legal Structure of your business?	In which country was your business incorporated?
Select One \$	DBA Name
Briefly tell us what your business does: industry, types of activities, target cu	
Enter description here	And the second s
GO BACK	CONTINUE

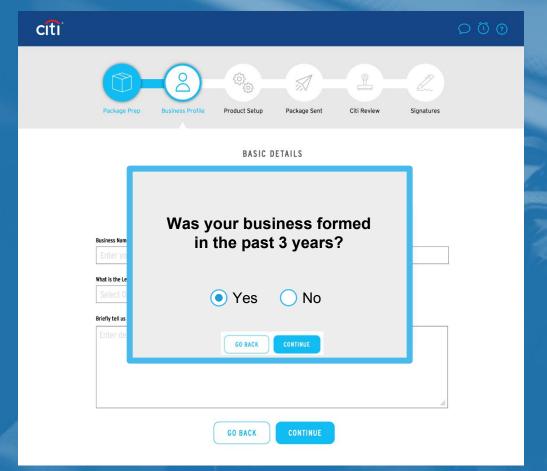
Help Tip: Legal Structure

Public entity = any publically traded company that is 50% or greater ownership; Public unds = government contity other than publications.

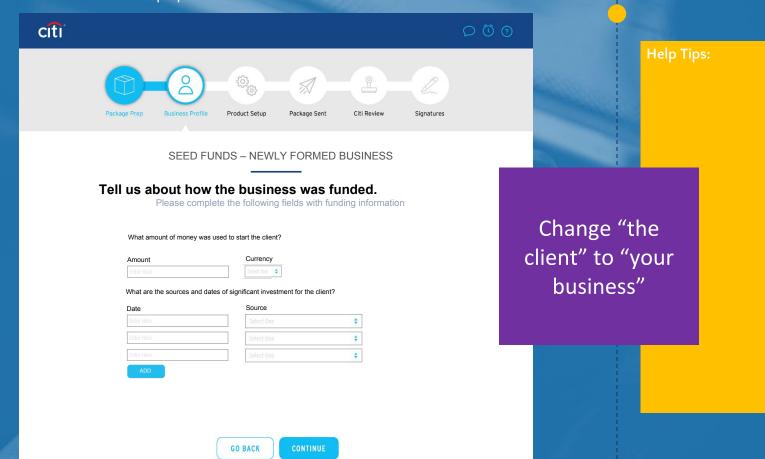
Help Tip: What the business does, where do they conduct business, and type of customers (e.g., individuals, companies). Please ensure this is appropriate for the client to review.



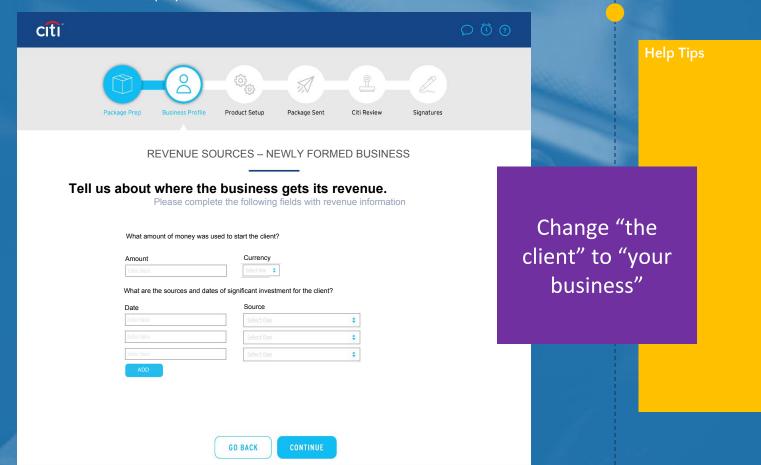
Next, Jason reviews the business profile details that have been pre-populated from Salesforce for the client he is on-boarding.









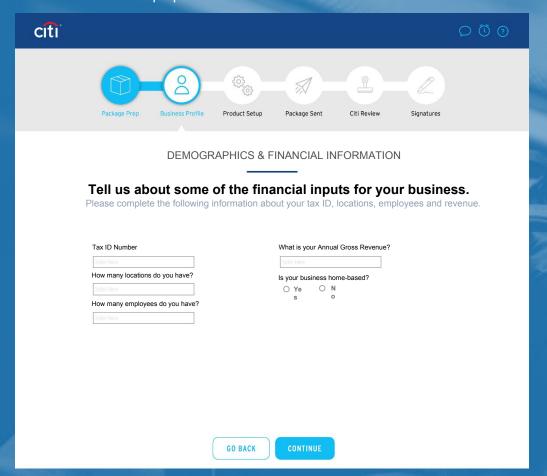




citi	D Ø 0
Package Prep Business Profile Product Setup Package Sent Citi Review Signatures	
TARGET MARKET – NEWLY FORMED BUSINESS Tell us about your target clients for your business. Please complete the following field with information about your target clients	
What is your target clientele? Enter description here	
GO BACK CONTINUE	

website, and other

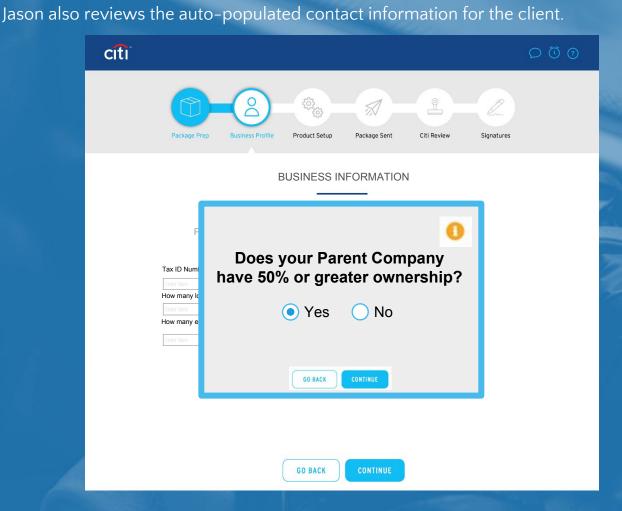




UI Changes:

ADD NO PO BOX FOR ADDRESS

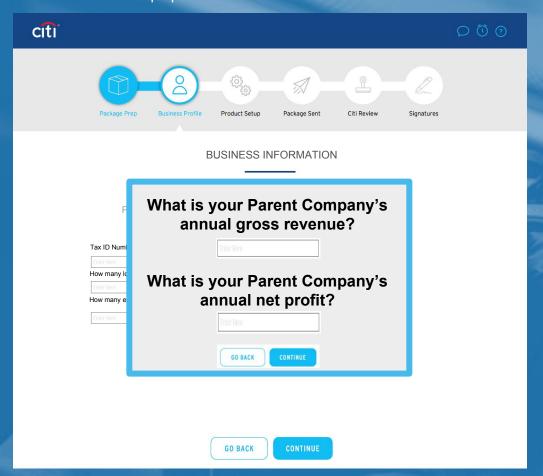




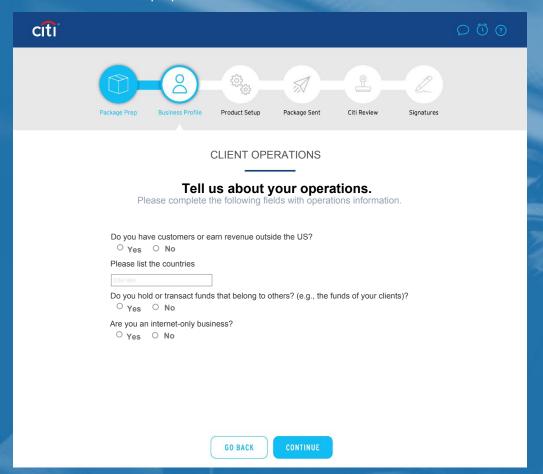
Refer to Beneficial

6





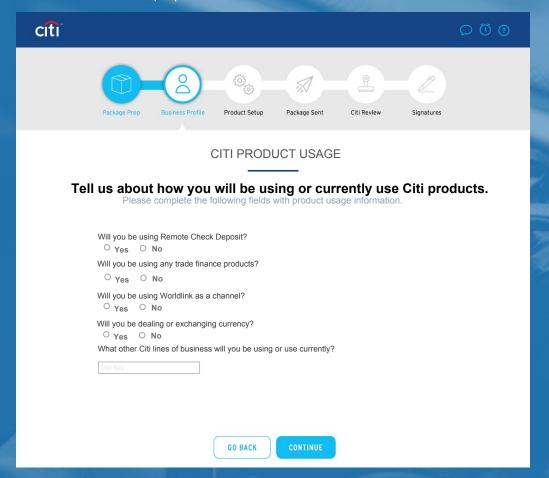






citi	□		
Package Prep Business Profile Product Setup Package Sent Citi Review Signatures	s		
RECENT ORGANIZATIONAL CHANGES			
Tell us about recent changes in your organization. Please complete the following fields with information about your business.			
Have there been any material mergers or acquisitions in the last three years or since the last periodic Yes No Please Describe:	review?		
Has your product mix or business activity materially changed in the last three years or since the last p Yes No Please Describe:	periodic review?		
GO BACK CONTINUE			

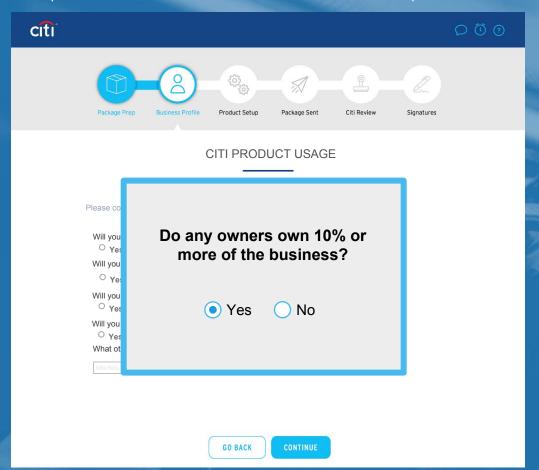




Help Tips



Jason answers questions about the client's beneficial ownership structure.



ADD NO PO BOX **FOR ADDRESS**

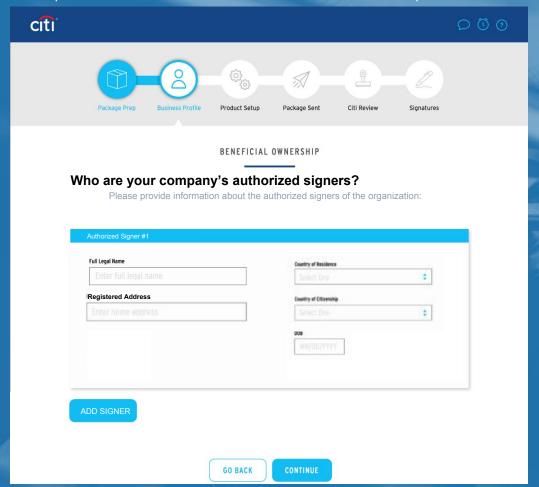


Jason answers questions about the client's beneficial ownership structure.

citi	Q Ö 3
Package Prep Business Profile Product S	etup Package Sent Citi Review Signatures
BENEF	CIAL OWNERSHIP
	pany's senior managers? the senior management of the organization:
Senior Manager #1	the senior management of the organization.
Senior Manager 41 Full Legal Name	Home Address
Enter full legal name	Enter home address
Role/Title	Country of Residence
Enter your role/title	Select One
DOB	Country of Citizenship
MM/DD/YYYY	Select One
ADD MANAGER	
GO BAC	CONTINUE

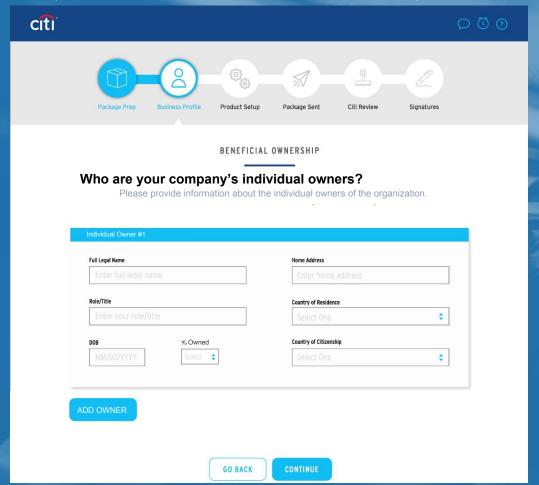
CLIENT ACCOUNT OPENING JOURNEY

Jason answers questions about the client's beneficial ownership structure.





Jason answers questions about the client's beneficial ownership structure.



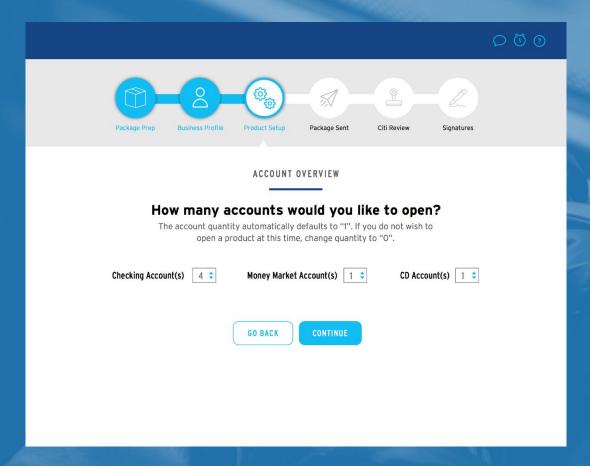
CLIENT ACCOUNT OPENING JOURNEY

Jason answers questions about the client's beneficial ownership structure.

cītī [·]	D Ø @
Package Prep Business Profile Produ	ct Setup Package Sent Citi Review Signatures
BEN	EFICIAL OWNERSHIP
Who are your company'	
Please provide information about an	y entity which owns 10% or more of the organization:
Entity Owner #1	
Entity Name	Company Title
Enter	
Registered Address	Country of Incorporation
	Select One
% Ownership	Is Other Beneficial Owner a Govt. or Listed Entity
Select 💠	Select One \$
ADD OWNER	
GO E	BACK CONTINUE

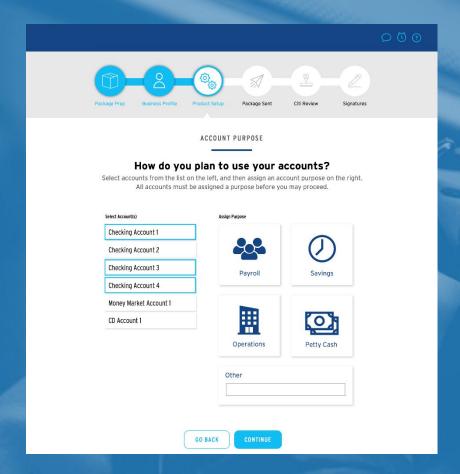


He reviews the products that he has received from the Salesforce order.



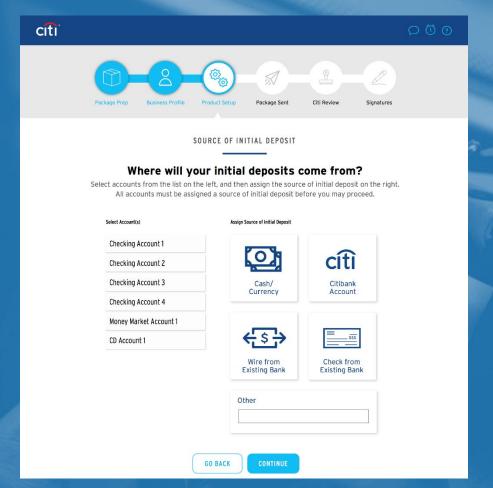


He assigns a purpose for each of the accounts.



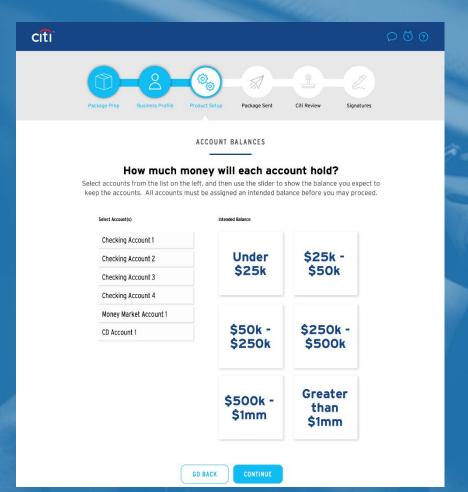


Jason identifies where the initial deposits for each account will come from.



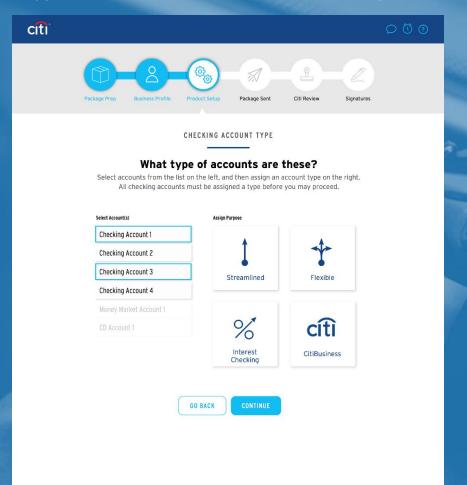


He then selects the intended balance for each account.



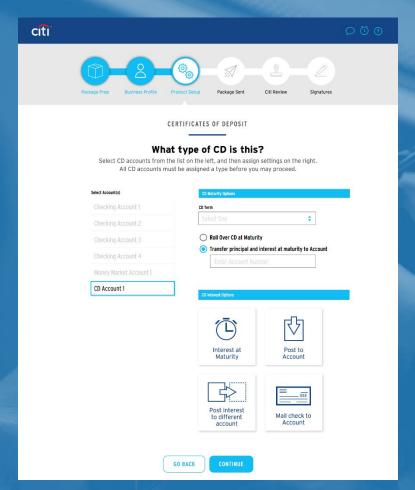


Jason indicates the type of checking accounts the client will be opening.





Jason answers questions around the CD accounts.



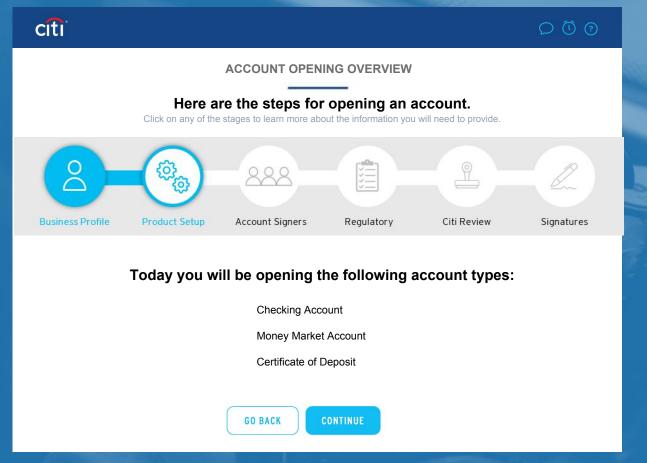


Jason reviews the client's email address before sending the package.

citi		D © 0
Packs	age Prep Business Profile Product Setup Package Sent Citi Review	Signatures
	SEND PACKAGE TO CLIENT Let's confirm the client's email address.	
	Contact Name Email Address GO BACK CONTINUE	



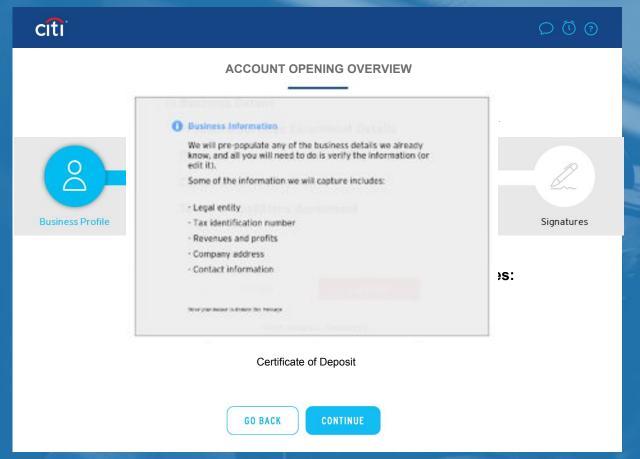
Hank receives an email to login to the portal to begin going through the account opening process. He sees an overview of the steps and accounts to open.



UI Changes:



Hank clicks on the business profile to learn more about the information he will need to provide.





Hank reviews the inputs from the Case Manager and edits as necessary.

citi	D Ø 0		
Business Profile Product Setup Account			
CONTACT INFORMATION ——			
Tell us about your business. Please complete the following fields with some contact information.			
Primary Contact Name	Street Number Street Name		
Enter first and last name	# Enter Name Here		
Primary Contact Phone Number	Suite / Mailstop / etc. (if applicable)		
(XXX) XXX-XXXX	Enter Here		
Primary Contact Email Address	City		
Enter Here	Enter City		
Business Main Phone Number	State Zip Code		
(XXX) XXX-XXXX	Select 💠 XXXXX-XXXX		
✓ Mailing Address is same as business address			
GO BACK CONTINUE			

Help Tips

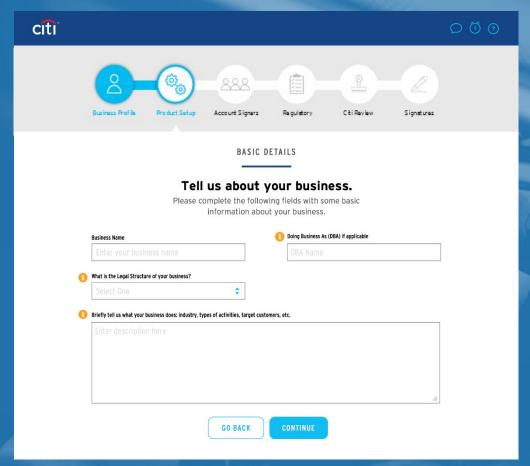


If his mailing address is different fields will appear for him to complete.

citi			D Ø 0	
Business Profile Product Setup	Account Signers Regulatory	Cži Review Signatures		
	contact information ————————————————————————————————————			
Please complete th	ne following fields with some o	contact information.		
Primary Contact Name	Street Numbe	r Street Name		
Enter first and last name	#	Enter Name Here		
Primary Contact Phone Number	Suite / Mailet	op / etc. (if applicable)		
(XXX) XXXII-XXXXX	Enter He			
Primary Contact Email Address Enter Here	City Enter Cit	V		
Business Main Phone Number	State	Zip Code		
(XXX) XXX(-XXXX	Select	* XXXXXX-XXXX		
	Mailing	Address is same as business address		
	Mailing Addre	55		
	Street Numbe	r Street Name		
	#	Enter Name Here		
Suite / Mailstop / etc. (if applicable)				
	Enter Here			
	city			
	Enter City			
	State	Zip Code		
	Select			



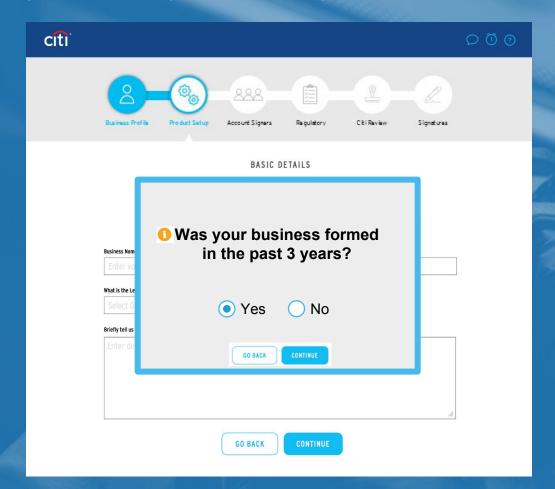
Next, Hank reviews more business details pre-populated by the case manager.



MVP 1

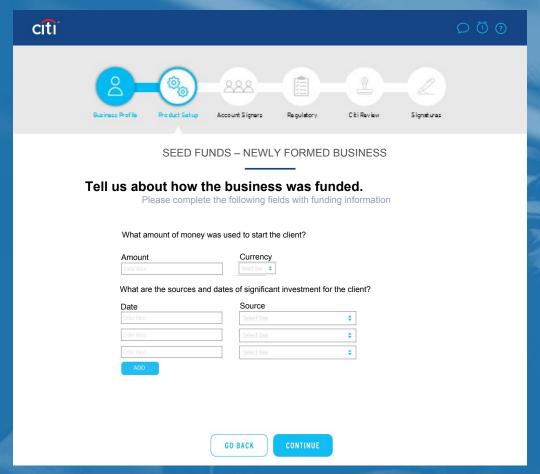


He is prompted to answer a question about newly formed businesses.





Since Hank's business is new he will need to provide more information.





Hank continues to fill out details related to his newly formed business.

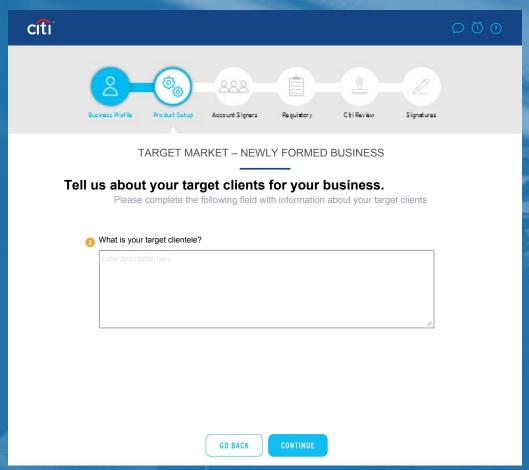
citi [·]		□ Ø ②
Business Profile Product Setup	Account Signers Regulatory Citi Review Signer	turas
REVENUE SO	URCES – NEWLY FORMED BUSINESS	
Please complet What amount of money was Amount Enter Here	business gets its revenue. The the following fields with revenue information as used to start the client? Currency Select Oper ** dates of significant investment for the client?	
Date	Source	
Enter Here	Select One	
Enter Here	Select One \$	
Enter Here	Select One \$	
ADD	GO BACK CONTINUE	

UI Changes:

ADD NO PO BOX FOR ADDRESS



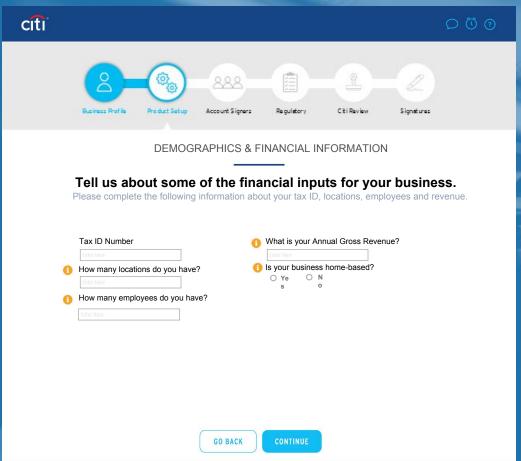
Hank indicates who his target clients are for his newly formed business.



Help Tip: Target Clientele: Please tell us which customer segments you primarily market and sell to



Next Hank answers some information about the business demographics and financials.



lelp Tips:

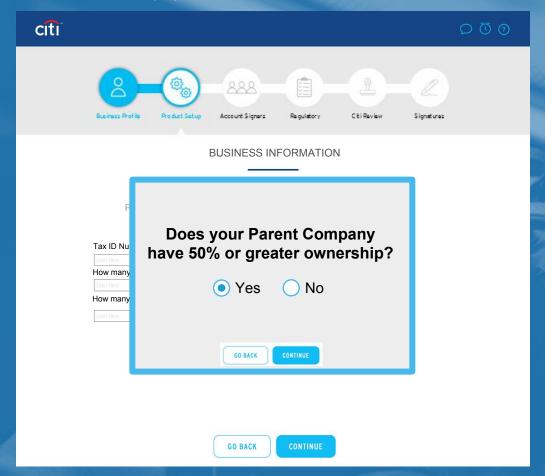
ocations: How many
ffices and retail
ocations does your
ompany have?
.GR: We are required to
ollect your Annual Gross
.evenue to comply with
REGULATION]
mployees: How many

full-time equivalent employees work for you company?

We are required to collect additional information for home-based business to comply with [REGULATION]

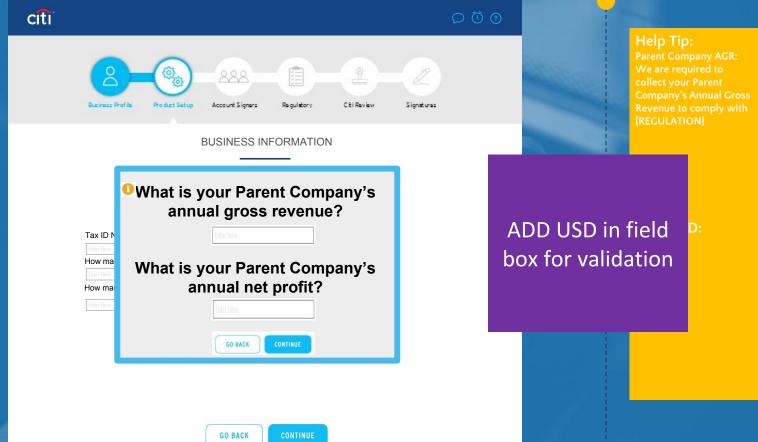


Jason also reviews the auto-populated contact information for the client.



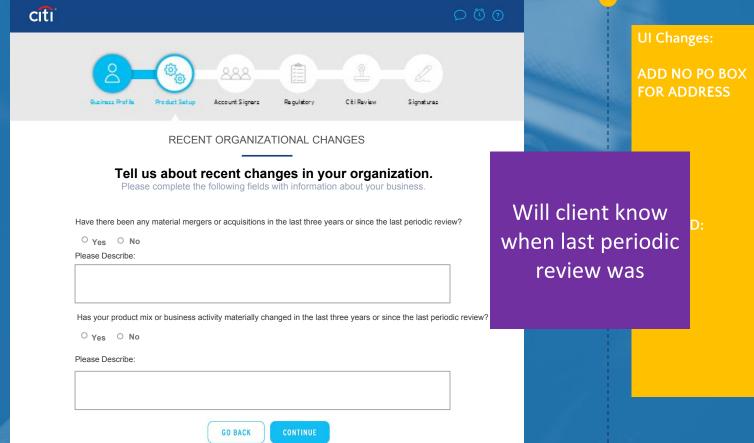


Since Hank's parent company owns more than 50% he needs to provide financial info on the parent.



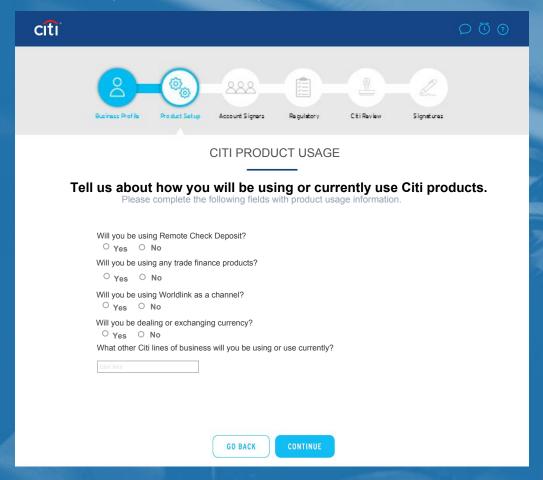


Hank indicates whether there have been changes in his organization relative to M&As or how they use Citi's products.





Hank confirms how he plans on using Citi products.



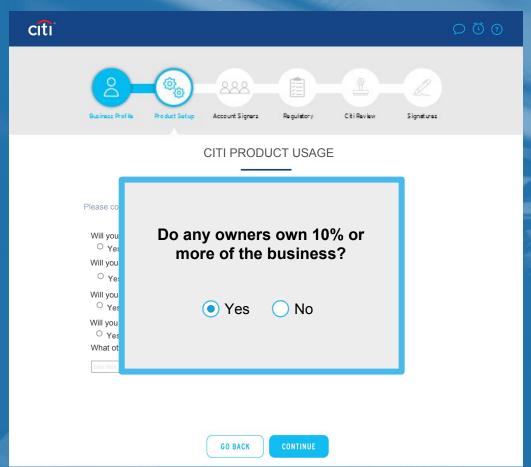
JI Changes:

ADD NO PO BOX FOR ADDRESS

6



Hank answers the beneficial owners question.

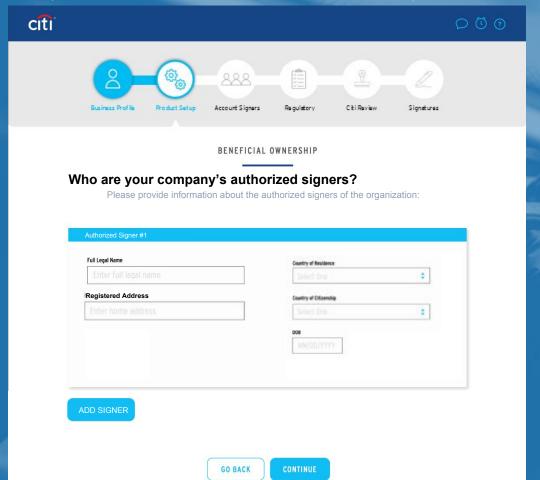


FOR ADDRESS

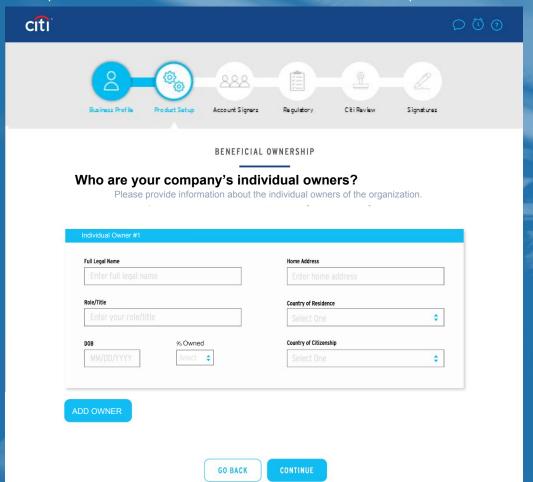


citi	D © 0
Business Profile Product Setup Account S	
BENEF	FICIAL OWNERSHIP
Who are your com	npany's senior managers?
	at the senior management of the organization:
Senior Manager #1	
Full Legal Name	Home Address
Enter full legal name	Enter home address
Role/Title	Country of Residence
Enter your role/title	Select One
DOB	Country of Citizenship
MM/DD/YYYY	Select One 💠
ADD MANAGER	
GO BAO	CK CONTINUE

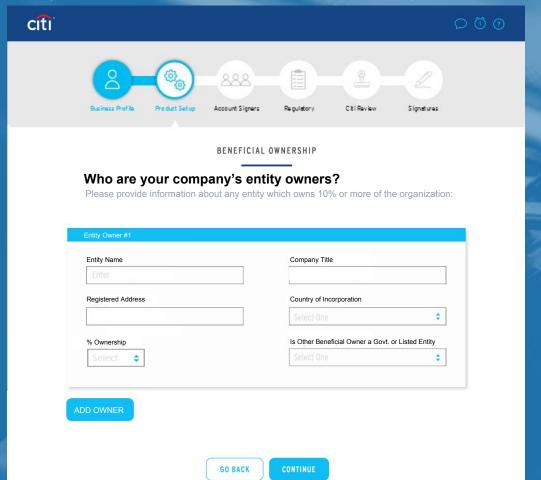












Help Tips – add **OBO** definition



He then reviews product settings created by the Citi Case Manager.

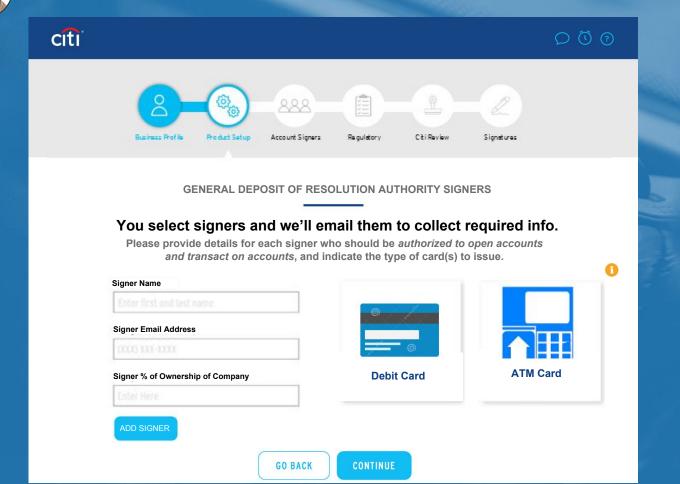
2 (4)	888 - F - L	
Series bulls - Dutel big - 20	ment Eigners Capitalory Cit Co.in	n Dysken
	PRODUCT SETTINGS	
What settings w	ould you like for each p	roduct?
Please review the settings	for each account. Any red highlighted fie	lds require
inputs from you. Click "Edit	t" to add or change details. Click "Continu	se" to seve.
Onthip State (1)		- 3
Access Pages	① Outling Second Spr	
Operating Petty Cash	2 Dreamined	
← Second Mild Report	() Model Name	
Nine from Existing Benk	1 350,000	1
1		-
And Annual Property lies		- 0
Acoust Papers		
Serings	1	
Part of the second	0.000	
Select One	± 5290,000	= 1
	- and	-
(Indisplayed)		33
Annel Paper	Cherting Securit Type	
	# Recibie	:
Peyrol		
Peyroli		
Security of helial Report	Monitol Name	
Location .	\$ 3500,000	0

transact on accounts will give them General **Deposit Resolution** individual will have full authority to transact with Citi on individual will be able to open accounts and actions for those accounts on behalf of

OPENING JOURNEY

CLIENT ACCOUNT

Hank determines who should be general deposit of resolution authority signers.



Help Tip: A Debit Card will allow the signer to make debit transactions at stores and online in addition to making deposits and withdrawals at ATMs. An ATM card will only allow the user to make deposits and withdrawals at ATMs.



Hank determines who should be general deposit of resolution authority signers.

CILI		□ ① ②
We	elcome Steve! Let's h	elp you become an account signer.
		BASIC DETAILS
	1 We need a few details fro	m you to make you a signer on accounts.
		will have the ability to open new accounts and execute ganization Your information is secure and confidential.
	_	
	Signer Name	Social Security Number
	Signer Name Enter first and last name	Social Security Number Enter that and last name
	Enter Tirst and last name	Enter first and last name
	Enter first and last name Signer Email Address	Enter first and last name Date of Birth
	Signer Email Address	Date of Birth
	Signer Email Address MAN XXX XXX XXX XXX XXX XXX XXX XXX XXX X	Date of Birth (XXXXXI-XXXI First School Attended



Hank determines who should be general deposit of resolution authority signers.

citi	D © 3
Welcome Steve! Let's help you	become an account signer.
Just a few more inputs a	nd we'll be all set.
Citizenship (Select One)	Identification Type (Select One)
Resident Alien Countries of Citizenship	Proof of ID (please upload a photo of your identification)
Are you a Senior Public Figure or Related to an SPF? Ye S O N O	Drag & Drop Files here Computer
	\

SUBMIT

GO BACK

Proof of ID: We are License or other Government Issued ID. the file or click browse to select a file to upload.

Does proof of ID align w/beneficial ownership info?

OPENING JOURNEY

CLIENT ACCOUNT

Hank determines who should be general deposit of resolution authority signers.



GENERAL DELEGATION OF OPERATING AUTHORITY SIGNERS

You select signers and we'll email them to collect required info.

Please provide details for each signer who should be authorized to transact on specific accounts, and indicate the type of card(s) to issue for those accounts.

GO BACK

Signer Name		100
Enter first and last name		
Signer Email Address		
(XXX) XXX(-XXXX)	6	
Signer % of Ownership of Company	Debit Card	ATM Card
Enter Here		
Account Names Signer is Authorized for Transactions		
Enter Here		
ADD SIGNER		

MVP 1

make debit transactions at stores and online in addition An ATM card will only allow the user to make deposits and

Hank determines who should be general deposit of resolution authority signers.

cîtî	
Welcome Susan! Let's	s help you become an account signer.
We need a few details to the second of th	BASIC DETAILS ———— from you to make you a signer on accounts.
Once the accounts are open	you will have the ability to execute transactions on ion. Your information is secure and confidential.
(CASK-056003-057-199-05-0)	
Signer Name Enter first and last name	Social Security Number Enter tirst and last name
Signer Name	Social Security Number
Signer Name Enter first and last name	Social Security Number Enter first and last name
Signer Name Enter first and last name Signer Email Address	Social Security Number Enter that and lest name Date of Birth
Signer Name Enter first end last name Signer Email Address	Date of Birth
Signer Name Signer Email Address Business Title	Date of Birth First School Attended

Help Tips:

We need: You must fill out this form in order to SSN: we are required to securely collect and store your Social Security Number or Taxpayer ID Number in order to verify your identity School: Please provide us with the name of the first school that you attended so that we can verify your identity if you are locked out of your account.

Mother: Please provide us with your Mother's Maiden Name so that we can verify your identity if you are locked out of your account.

Hank determines who should be general deposit of resolution authority signers.

citi	
Welcome Susan! Let's help y	ou become an account signer.
CITIZENSHIP & I Just a few more inputs Your information is see	s and we'll be all set.
Citizenship (Select One) Enter first and last name Resident Alien Countries of Citizenship	Identification Type (Select One) Enter tirst and lest name Proof of ID (please upload a photo of your identification)
Are you a Senior Public Figure or Related to an SPF?	Drag & Drop OR Browse Your Files here Computer
GO BACK	SUBMIT

Help Tips:
Senior Public Figure:
Are you a Senior Public
Figure, defined as
[definition]
Proof of ID: We are
required to collect a
photo of your Driver's
License or other
Government Issued ID.
Please drag and drop
the file or click browse
to select a file to



He can select to which products the responses apply.

citi	CHAT NOW 🔲	Ø	⑦
Thank you			
Thank you for taking the time to complete the Authorized Signer information for D for your Company.	eposit Accounts		
Your information has been saved to our system.			
Go Back			
	_		

UI Changes:

RRD/FRD

OPENING JOURNEY

CLIENT ACCOUNT

Hank next needs to answer questions for regulatory purposes.

citi 222 Business Profile Citi Review Account Signers Signatures REGULATORY We need to ask you a few question about how you plan to use your accounts to comply with federal regulations. Please select a Yes or No response for each question.

Will you provide check cashing services (i.e. offer cash back from checks you receive), money transmission services or sell financial instruments such as money orders or travelers checks?

Yes No

Will you send or receive wires to/from countries outside of the United States?

Yes No

Will you deposit or withdraw more than \$120,000 in cash, travelers' checks or money orders each month?

Yes No

Will you hold or transact any funds in these accounts that belong to one or more of your customers and are not part of your business' operating funds? (e.g., Will any funds be held as an investment for a client, or used to settle funds similar to an investment service or trust arrangement?) Yes No

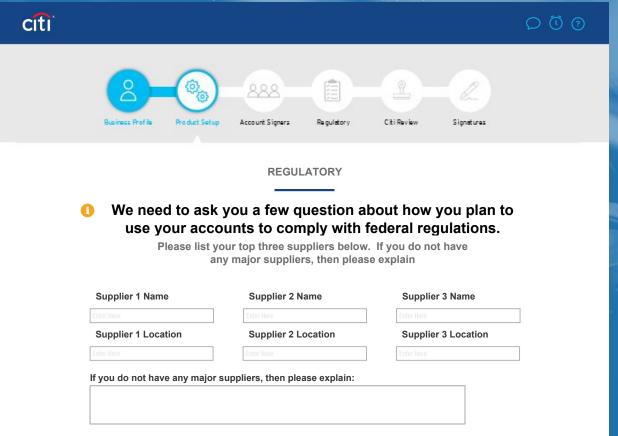
Will you provide currency exchanging or dealing services for your clients?

Yes No

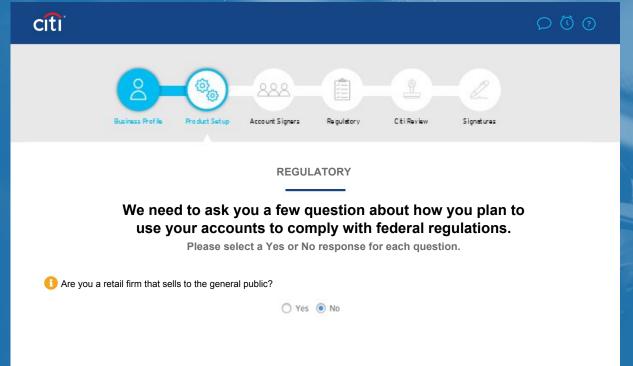
GO BACK

information about how you intend to use your new accounts.





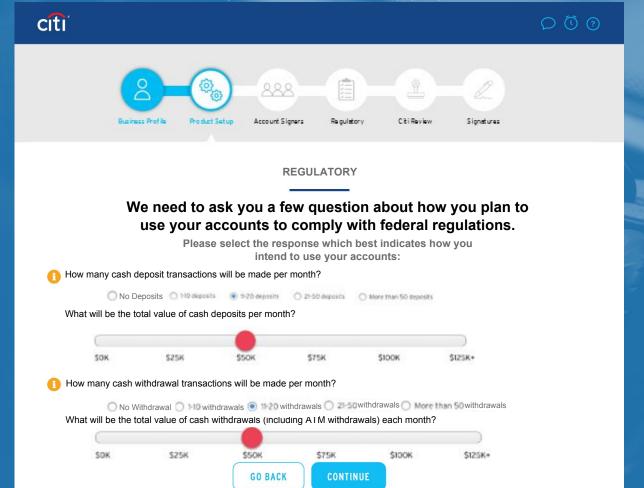
Help Tip: In order to comply with [REGULATION], we are required to record who are your three largest suppliers in terms of value



CLIENT ACCOUNT OPENING JOURNEY

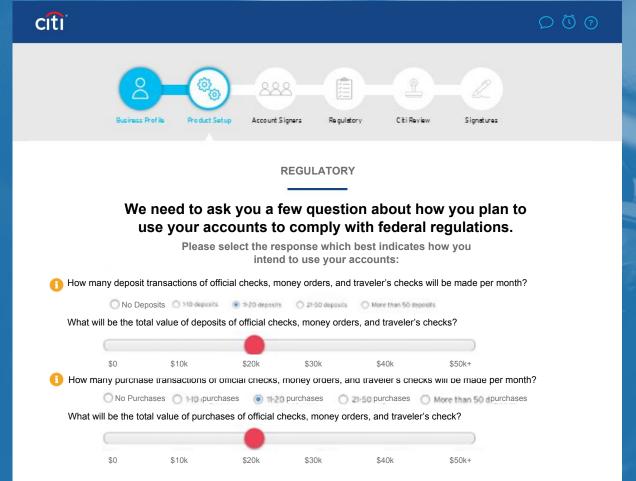
Help Tip: Because you are not a retail company, we are required to record who are your three largest customers are in terms of revenue in order to comply with [REGULATION],





Help tips: Deposits: If the account will not be used to make any cash "No Deposits" Withdrawals: If the account will not be used to make any cash



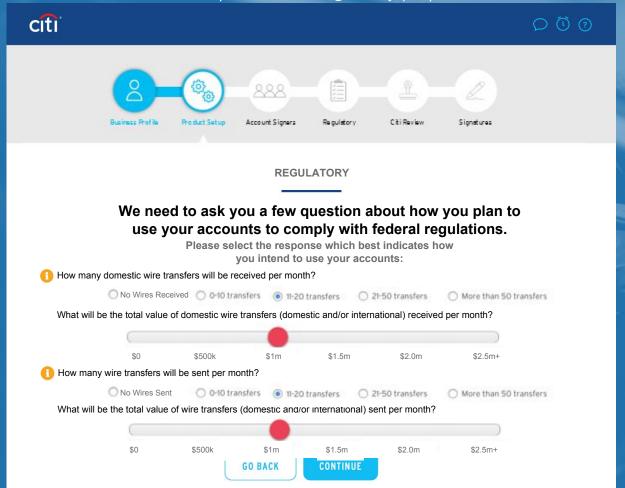


Help Tips: Deposits: If the account will not be used to make deposit transactions of official checks, money order, or traveler's checks then select "No Deposits" Purchases: If the account will not be used to make purchases of official checks, money order, or traveler's checks then select "No Purchases"

OPENING JOURNEY

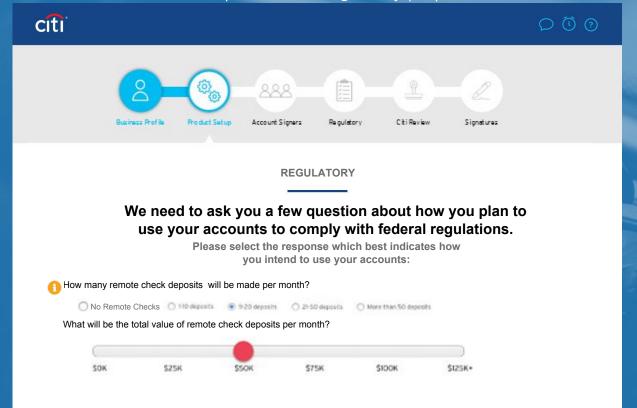
CLIENT ACCOUNT

Hank next needs to answer questions for regulatory purposes.



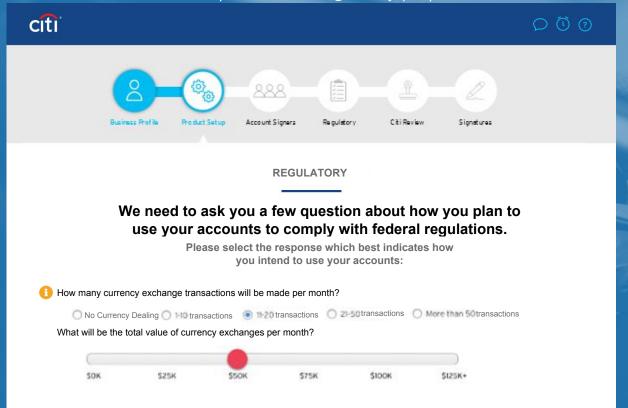
Please only include wire transfers received from accounts based in the United States. If no wire transfers will be received from accounts based in the United States, then select "No Wires Please count all wire and international, for this question. Select "No Wires Sent" if the accounts will not send any wire transfers.





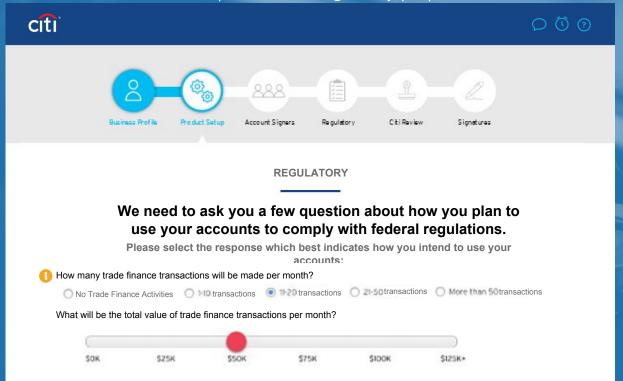
select "No Remote Checks"





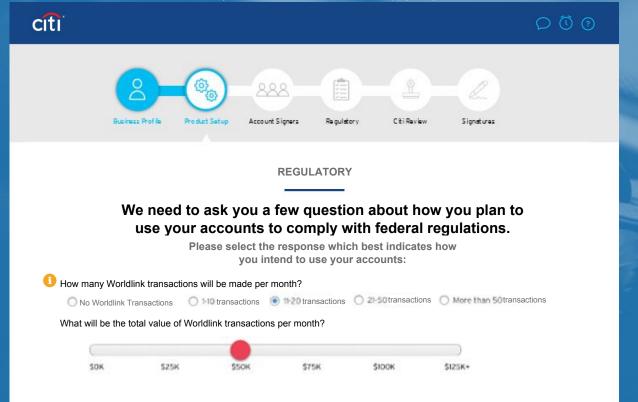
Help tip:
If you will not be providing any currency exchange services, then please select "No Currency Dealing"





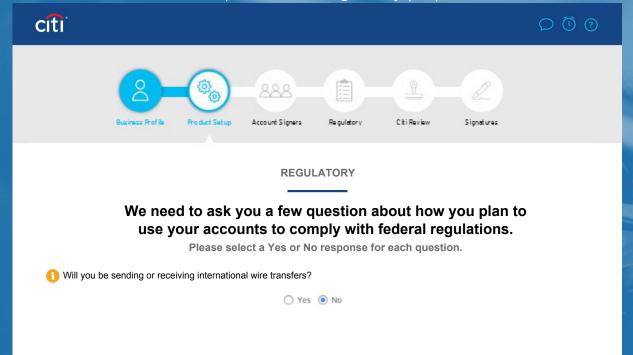
Help tip:
If you will not be making any trade finance transactions, then please select "No Trade Finance Activities"





Help tip:
If you will not be
making any Worldlink
transactions, then
please select "No
Worldlink
Transactions"

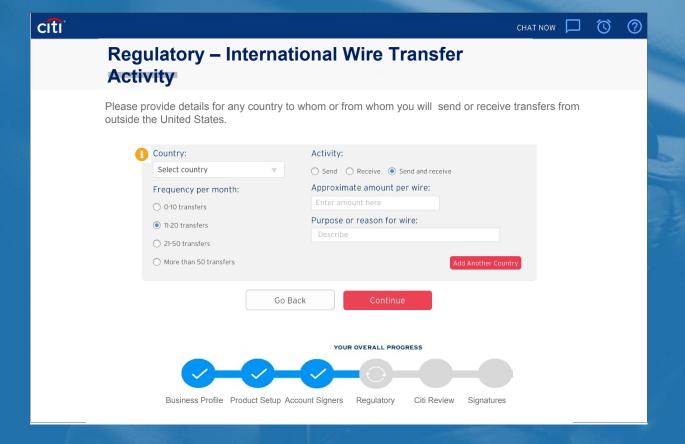




wire transfers to or receiving wire accounts based outside of the United



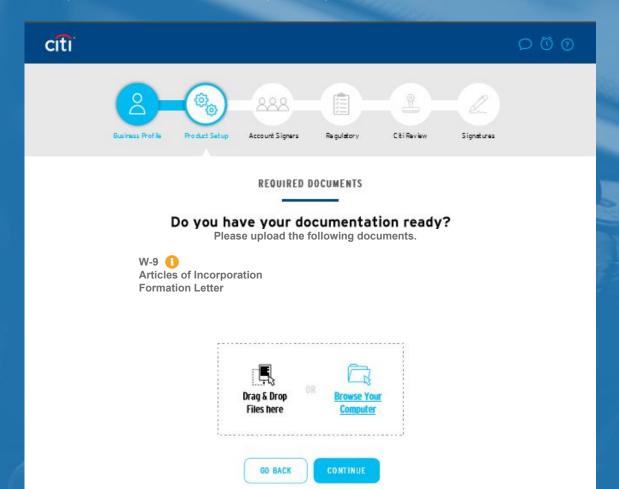
Hank has also indicated that he will send/receive international wire transfers, and he must provide details about each recurring wire transfer to or from another country. He has completed the required info and now selects "Submit for Review."



Help tip:
Please provide
details about any
regular wire
transfers that you
will be sending to
or receiving from
accounts based
outside of the
United States



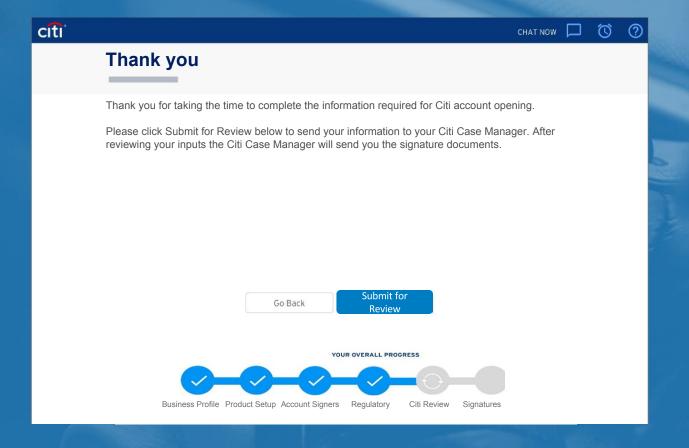
Now Hank uploads the documents required by Citi.



to collect these documents in



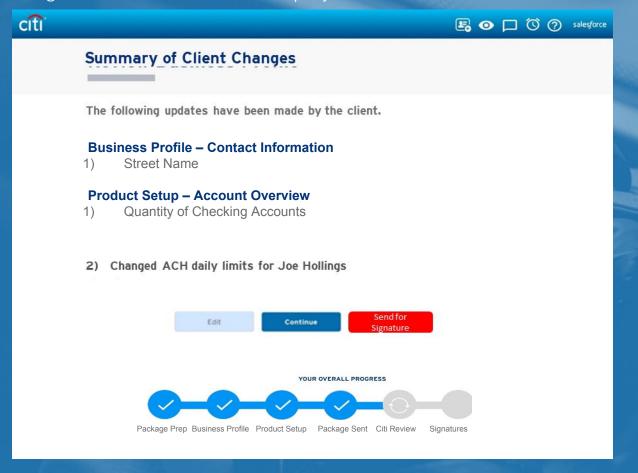
He can select to which products the responses apply.



UI Changes



Jason reviews the summary of changes submitted by Hank, and sees that he has changed the Street Name of the company's address.





Hank signs the deposit account application documents.

citi	CHAT NOW 🔲	Ø	⑦
Signatures			
Please sign the applications to complete the account opening process CHECKING ACCOUNT - ACCOUNT 1 Some additional information could go here. Fellowing is durenty text. (Shen darkness turns to day, the sun nerves over the horizon and touches everything in sight. This movement across the landscape brightens everything. Date MMADO-YYYY Owner/Authorized Individual Signature			
MONEY MARKET ACCOUNT - ACCOUNT 2 Some additional information could go here. Following is durerry text. When darkness turns to day, the sun moives over the horizon and touches everything in sight. This movement across the landscape brightens everything. Print Owner/Authorized Individual Name Date MMOO-YYY Owner/Authorized Individual Signature			

UI Changes:

to us on T&C
based on L&C
reqs + wet
signature reqs;
add agreement std
box and we will
email them copy

BRD/FRD

UI Review req'd from: Legal, compliance, ops risk, fraud, infosec **OPENING JOURNEY**

CLIENT ACCOUNT

citi



HIGH RISK BUSINESSES

Let's learn if this is a high risk business.

Is the entity any of the following types of high risk businesses?

3rd Party Check Acceptance Adult Entertainment ATM Owners/Operators Banks/US Depository Fin Institutions Car/Boar/Plane Dealerships Cash Intensive Businesses Credit Providers (Non-Bank) Debt Collectors/Collection Agencies Factoring Businesses Foreign Businesses

Foreign Business Operations in High Risk Countries Hedge Funds Import/Export Brokers or Intermediaries Insurance Carriers Intermediary Professional Service Providers Internet Businesses Investment Mgmt Firms/Funds (US) Loan Modification Companies Money Service Operations (Secondary Activity) Not for Profit Pawn Shops Personal Investment Companies Precious Metals, Stones or Jewels Securities/Commodities/Futures Broker Dealers Senior Public Figure Telemarketing Services Venture Capital Companies/Private Equity Firms





New screen after 50 for client only citi















Package Sent





Product Setup

Citi Review

Signatures

BENEFICIAL OWNER ASSETS & LIABILITIES

We need to ask you a few questions about the beneficial owner with 50% or greater ownership. Please answer the following questions on behalf of the

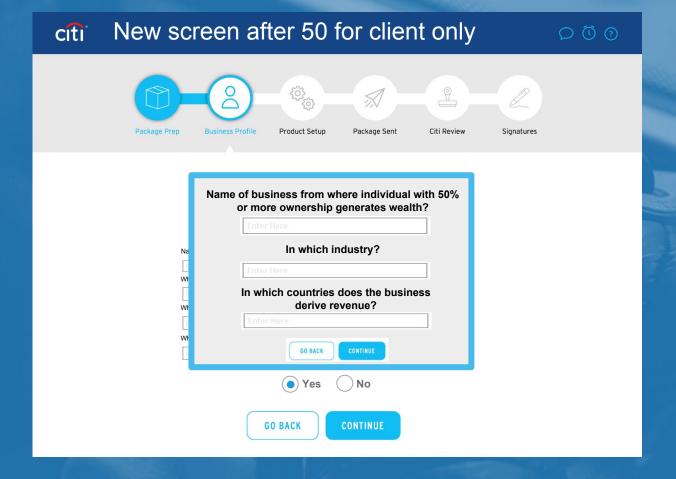
owner with 50% or greater ownership

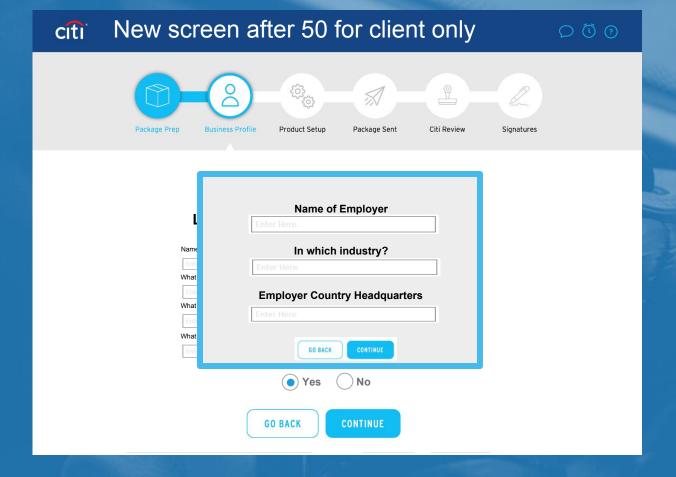
Enter Here	
What are the individual's Total Assets?	
Enter Here	
What are the individual's Total Liabilities	s?
Enter Here	
What is the individual's Net Worth?	
Enter Here	

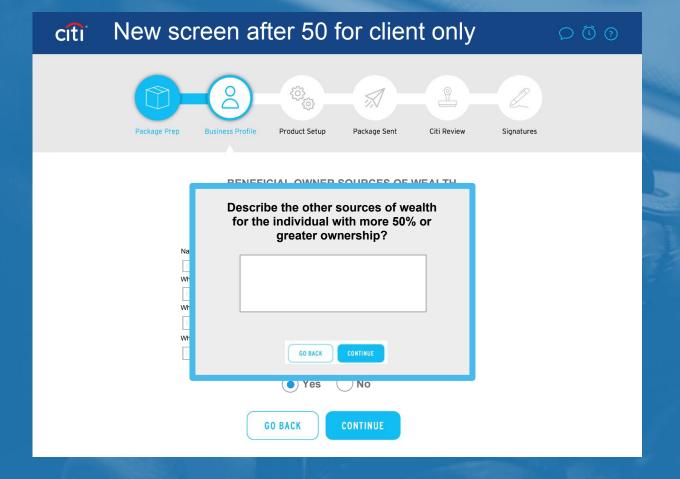
Name of Owner With E00/ or Creater Ownership

What is the individual's Liquid Net Worth?
Enter Here
Sources of wealth for the individual (select all that apply)
☐ Business Ownership/Company Profits
Salary
☐ Inheritance
☐ Property Sale
☐ Investments/Trust Fund
Other

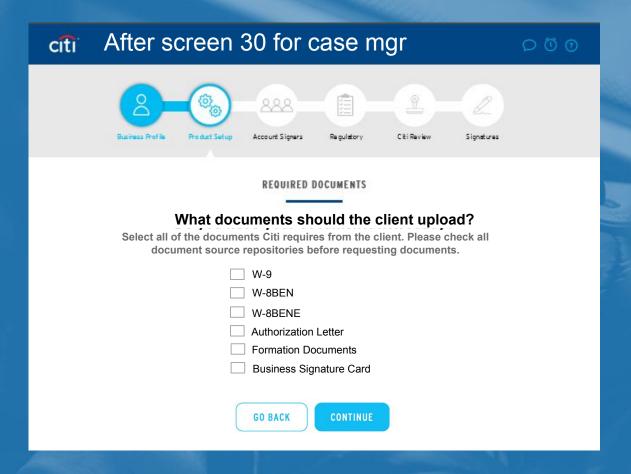
GO BACK







O



Help tip:
We are required to collect these documents in order to open